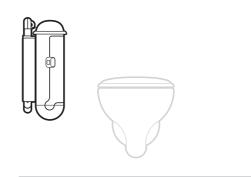
Pod[™] Petite

Back wall installation

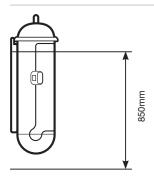


Side wall installation

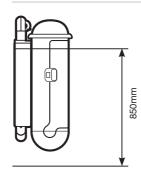


Recommended specifications

Pod™ Petite manual



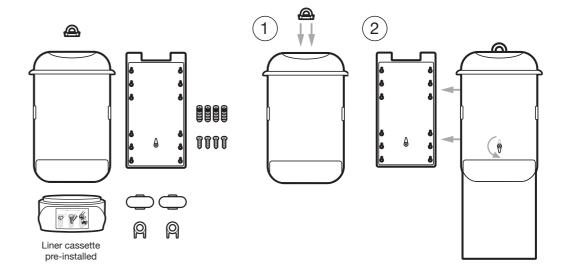
Pod™ Petite auto



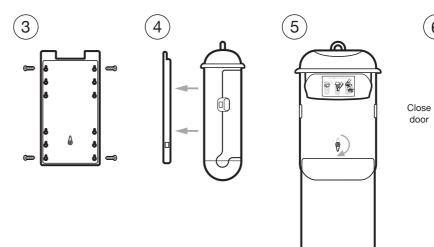
Important:

Wall bracket/sensor box wall plate should be positioned at a height of approximately 850mm above floor for best results. Secure into a wall stud. Use wall anchors if a wall stud cannot be located.

Contents

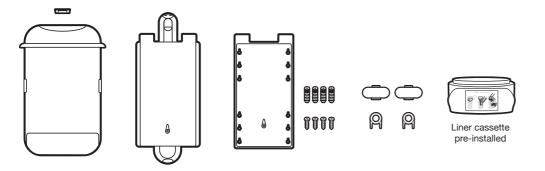


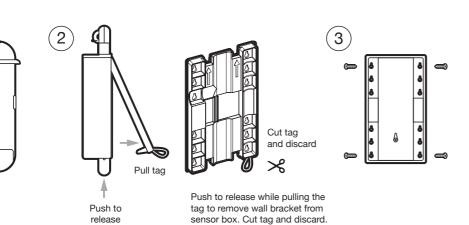
(6)

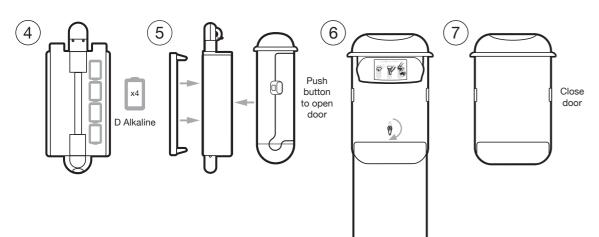


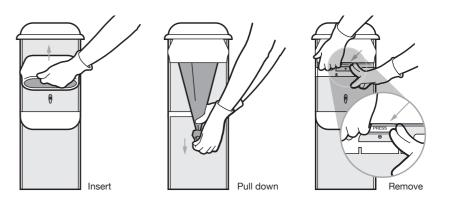
Pod™ Petite Liner Cassette – Instructions











Pod™ Petite Optional Locking Feature – Instructions

Locking Cap



Back

Front

_ _

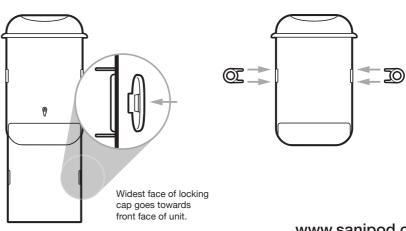
Key

99

Lock Installation

Open unit

Opening locked unit



www.sanipod.com

For installation videos and support visit http://www.sanipod.com/tools-and-support/